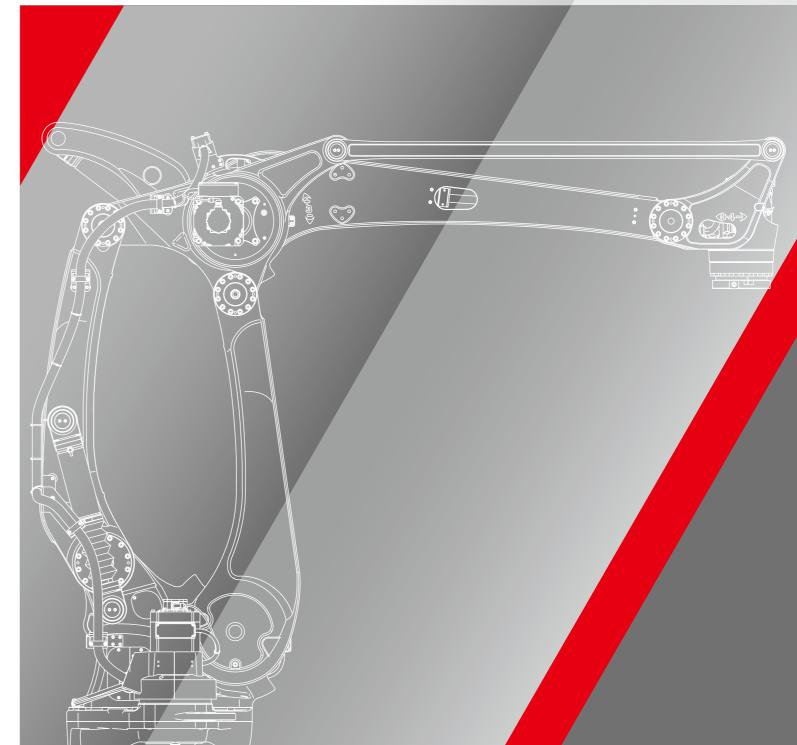
# Kawasaki Robot Palletizing robots



### Kawasaki Heavy Industries, Ltd.

**Robot Business Division** 

#### Tokyo Head Office/Robot Division

1-14-5, Kaigan, Minato-ku, Tokyo 105-8315, Japan Phone: +81-3-3435-2501 Fax: +81-3-3437-9880

### Akashi Works/Robot Division

1-1, Kawasaki-cho, Akashi, Hyogo 673-8666, Japan Phone: +81-78-921-2946 Fax: +81-78-923-6548

#### **Global Network**

### Kawasaki Robotics (USA), Inc.

28140 Lakeview Drive, Wixom, MI 48393, U.S.A. Phone: +1-248-446-4100 Fax: +1-248-446-4200

#### Kawasaki Robotics (UK) Ltd.

Unit 4 Easter Court, Europa Boulevard, Westbrook Warrington Cheshire, WA5 7ZB, United Kingdom Phone: +44-1925-71-3000 Fax: +44-1925-71-3001

#### Kawasaki Robotics GmbH

Im Taubental 32, 41468 Neuss, Germany Phone: +49-2131-34260 Fax: +49-2131-3426-22

#### Kawasaki Robotics Korea, Ltd.

43, Namdong-daero 215beon-gil, Namdong-gu, Incheon, 21633, Korea

Phone: +82-32-821-6941 Fax: +82-32-821-6947

#### Kawasaki Robotics (Tianjin) Co., Ltd.

1·2/F, Building 6, No.19 Xinhuan Road, TEDA, China Phone: +86-22-5983-1888 Fax: +86-22-5983-1889

#### Kawasaki Motors Enterprise (Thailand) Co., Ltd.

(Rayong Robot Center)

119/10 Moo 4 T.Pluak Daeng, A.Pluak Daeng, Rayong 21140 Thailand

Phone: +66-38-955-040-58 Fax: +66-38-955-145

https://robotics.kawasaki.com/

## **Kawasaki Robot**

### CAUTIONS TO BE TAKEN TO ENSURE SAFETY

- •For those persons involved with the operation / service of your system, including Kawasaki Robot, they must strictly observe all safety regulations at all times. They should carefully read the Manuals and other related safety documents
- Products described in this catalogue are general industrial robots. Therefore, if a customer wishes to use the Robot for special purposes, which might endanger operators or if the Robot has any problems, please contact us. We will be pleased to help you.
- •Be careful as Photographs illustrated in this catalogue are frequently taken after removing safety fences and other safety devices stipulated in the safety regulations from the Robot operation system.





ISO certified in Akashi Works and Nishi-Kobe Works.

# Kawasaki's high-speed palletizing robots meet the demands for flexibility and speed.

In today's highly competitive marketplace, meeting the demand for just-in-time deliveries, flexible packaging, the freshest products, or the highest production line efficiencies can be crucial to a company's success. Efforts to meet these demands have led to the development of automation systems for the end-of-line and distribution processes of palletizing and depalletizing. Kawasaki's robotic palletizing solutions provide the pallet pattern flexibility, tooling flexibility, and cycle times needed to deal with multi-variety and small-batch production, and reduce process change costs.

Kawasaki Robotics offers tow different lines of palletizing robots with a wide range of payload options to suit most needs, including model RD80N with a maximum payload of 80 kg and models CP180L/300L/500L/700L with maximum payloads of 180/300/500/700 kg. Each has industry leading reach, speed and quality to deliver high-performance automation technology for most any palletizing application.

Kawasaki can provide a solution to give your production line the palletizing flexibility and product rate it needs to compete in today's economy.

### **Standard specifications**

			RD080N	CP180L	CP300L	CP500L	CP700L	
Arm type		Articulated type						
Degrees of freedom (axes)			5	4				
Max. payload (kg)			80	180	300	500	700	
Max. stroke (°)	Arm rotation	(JT1)	±180	±160				
	Arm out-in	(JT2)	+140105	+9546				
	Arm up-down	(JT3)	+40205	+15110				
	Wrist swivel	(JT4)	±360	±360				
	Wrist compensation (JT5)		±10 *4	-				
	Arm rotation	(JT1)	180	140 *5	115 *6	85	75	
Max. speed (°/s)	Arm out-in	(JT2)	180	125 * <sup>5</sup>	100 *6	80	65	
	Arm up-down	(JT3)	175	130 *5	100 *6	80	65	
	Wrist swivel	(JT4)	360	400 *5	250 * <sup>6</sup>	180	170	
Working	Width		1,100	1,800				
area	Depth		1,100	1,600				
(mm)	Height		2,062.3	2,200				
Moment of inertia (kg•m²)		13.7	50 * <sup>5</sup>	100 *6	250	500		
Palletizing capacity *1 (cycle/hour)		900	2,050 *5	1,700 *6	1,000	900		
Positional repeatability *2 (mm)		±0.07	±0.5					
Mass (kg)			540	1,600 1,650				
Power requirements *3 (kVA)			4.5	12				
Controller			E03					

- \*1: Motion pattern (400 mm up, 2,000 mm horizontal, 400 mm down in a to-and-fro motion) \*2: conforms to ISO9283



### **Features**

### Palletizing capacity worthy of our high-speed age

Kawasaki palletizing robots deliver the high-speed operation needed for distribution. Based on a robot stroke of 400 mm upward-downward and 2,000 mm in the left-right direction, the RD080N can perform 900 cycles per hour with loads of 80 kg, and the CP180L achieves an industry leading 2,050 cycles per hour with loads of 130 kg.

### **Compact applications**

The Kawasaki RD080N is designed specifically for applications where a compact, high-speed, palletizing robot is required. Despite its slim space saving design, the RD80N can manipulate loads up to 80 kg and create pallet stacks over 2 meters tall.

### Large work envelope and high payload capacity

With the large vertical reach of 3,256 mm, the CP series robots are ideal for tall pallet stacks and multi-lane applications. The extra-long horizontal reach of 3,255 mm allows the robot to cover up to four pallets. The high payload capacity CP series robots can handle up to 700 kg. This allows for multiple product picks and complete pallet layer handling, resulting in fewer cycles per completed pallet.

### Easy-to-use palletizing software K-SPARC

Available as an option, Kawasaki's K-SPARC palletizing software enables users to quickly and easily simulate layout planning and operations, as well as create robot operation programs on a computer.

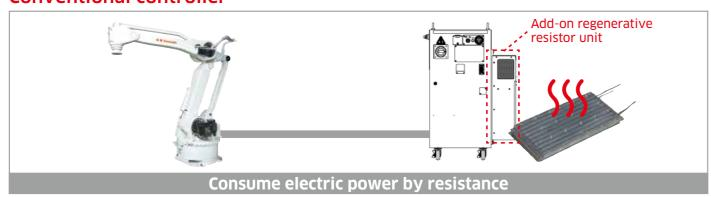
### Space and energy saving

The CP series E03 controller is only 25% of the standard palletizing\* controller size (41% with transformer unit) and fits under conveyors and other equipment. The E03 controller generates electric power while in a deceleration mode, reducing energy consumption and minimizing CO<sub>2</sub> emissions.

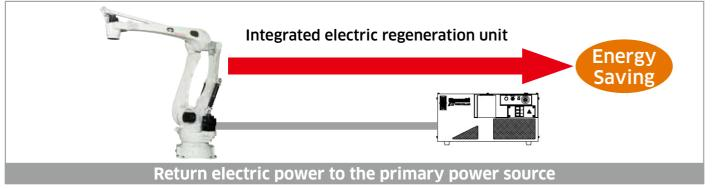
\* in case of E4X

### **Electricity Regeneration Function**

### Conventional controller

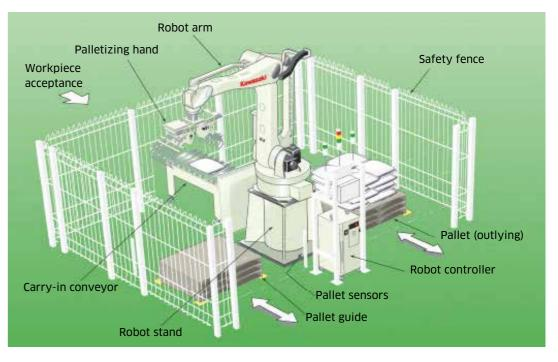


### E03 Controller

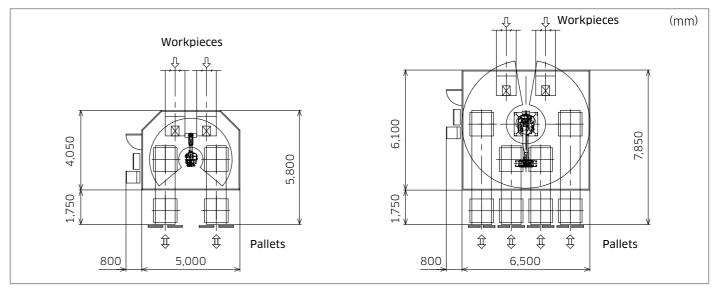


### Palletizing cells

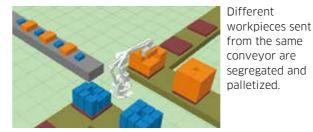
Kawasaki provides system configurations perfectly adapted to your needs.



### Sample layout for palletizing cells

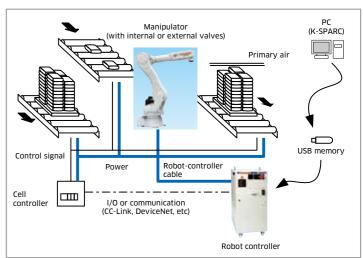


### Sample of palletizing cells



Different
workpieces sent
from different
conveyors are
segregated and
palletized.

### System configuration example



3

### 3D Vision system (option)



- Olnitial adjustment work is drastically reduced thanks to suitable robot application
- OHigh-speed recognition is possible using dedicated vision equipment.

### Depalletizing of cardboard and paper bags

#### Specifications

Distance to object 1,900mm - 3,700mm (distance from top of workpiece)

Measuring range 1,100mm×1,100mm

Processing speed

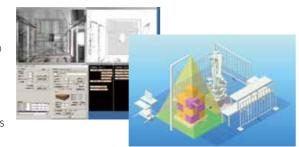
less than 1 second (processing time fluctuates depending on

the object)

Resolution of Z  $\pm 3.5$  to  $\pm 12$ mm (varies with distance to the object) Resolution of XY  $\pm 1.2$ mm to  $\pm 2.5$ mm (varies with distance to the object)

#### Features

• Registration of the target workpiece is not necessary. Automatic recognition is possible with only dimensional information of the workpiece from outside.



### Easy-to-use palletizing software (option)



You can build an advanced and flexible robot safety system according to the motion condition by monitoring the movements of the robot.

**Supervise Safety Smart** 



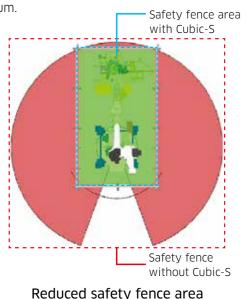
OSave Space by limiting the range of robot movements

OSafety function can be switched according to the state of safety signal input

OIEC61508 (SIL2) and ISO13849-1 (PLd/category 3) certification

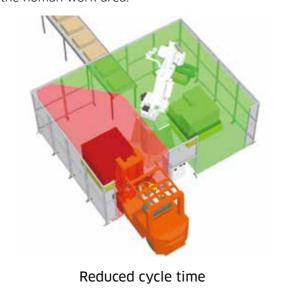
### Save space

You can reduce the size of the safety fence area by limiting the range of robot movements to the minimum.



### Transporting workpieces during robot motion

You can limit the range of robot movements according to the human work area.



Item	Specification			
Safety performance	IEC61508 (SIL2) ISO13849-1 (PLd/category3)			
Monitoring the number of joints	Maximum 9 joints			
Safety function	Motion area monitoring, Joint monitoring, Speed monitoring, Stand still monitoring, Tool orientation monitoring, Protective stop, Emergency stop, Safety status output			
Safety input and output	Dual channel safety input 8CH Dual channel safety output 8CH  * It is possible to allocate Safety Status Output Signals and Safety Input Signals of each Safety functions			

### Simple palletizing software (option)





This software lets you configure the pick and place positions of the workpieces by robots and register workpieces, pallets, and stacking patterns displayed on your computer's screen. It also allows you to easily create robot operation programs.

This optional software is one of the application programs built on K-ROSET, Kawasaki's offline teaching software.

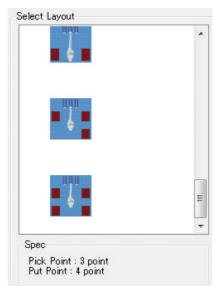
OS environment: Windows 7/10 (x86, x64\*)

\*On a 64-bit computer, it runs in the 32-bit compatible mode.

### Easy setup by layout selection

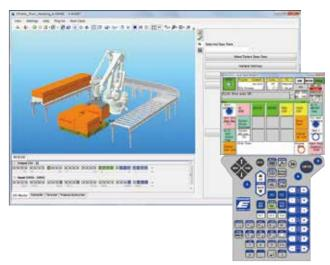
Support for up to three pick positions and four place positions of workpieces by robots.

Simply select a layout and enter a distance!



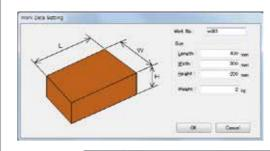
### K-ROSET functions can be used

With K-ROSET, users can specify the layout by analyzing the installation positions automatically according to the robot types and place positions. You can also check for interference and perform cycle time analysis.



### Easy registration of item types

Item types are registered simply by entering data on your computer for workpieces, pallets, and stacking patterns.

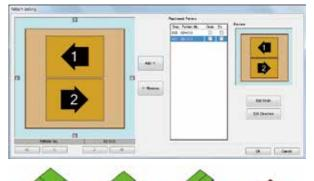




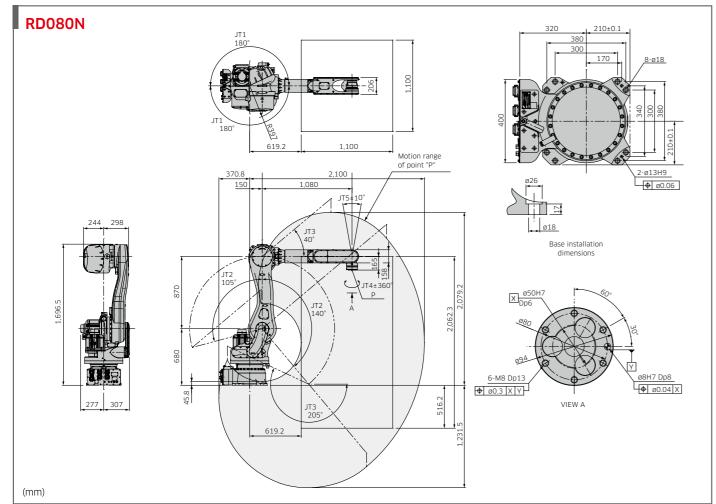
### Support for many kinds of stacking patterns

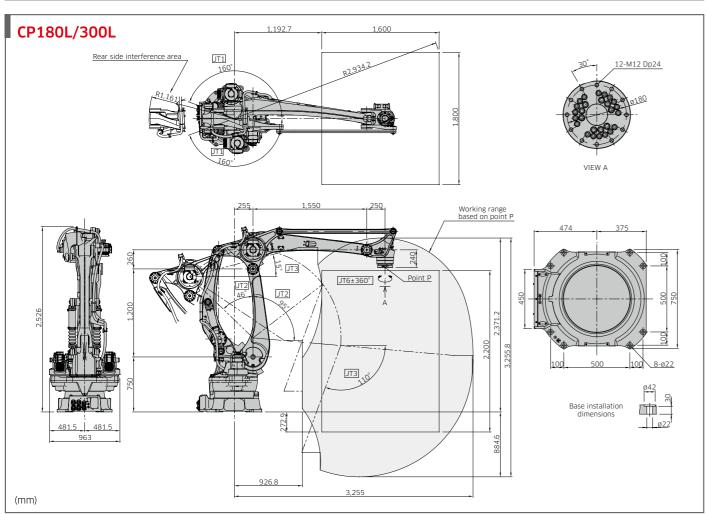
Approximately 200 types of base patterns can be configured for each stage.

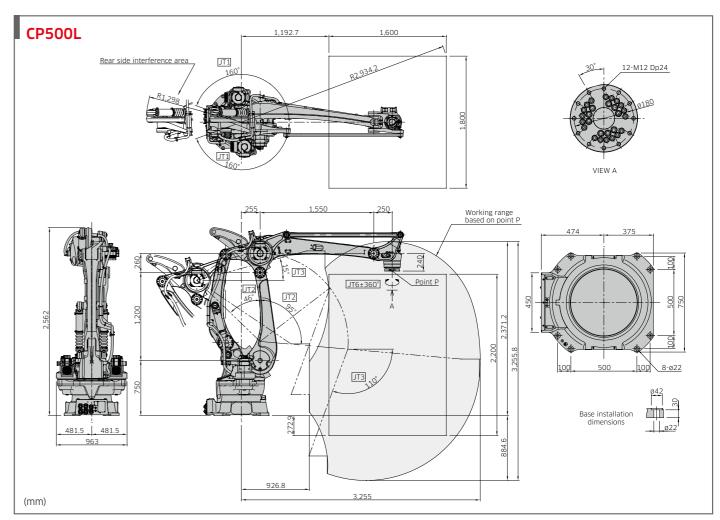
The place position of workpieces can be specified. Gaps can also be adjusted.

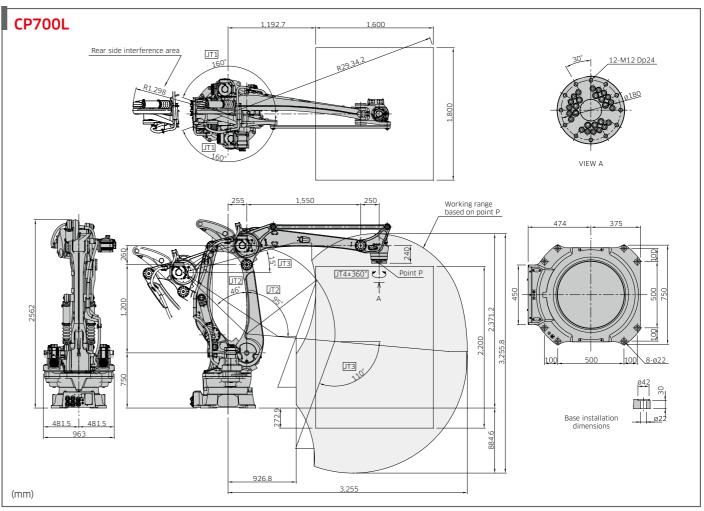












### **E** series

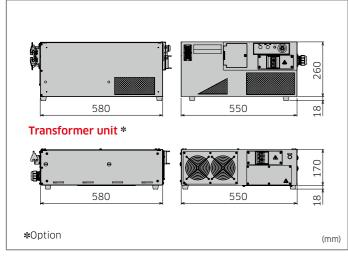
The E Controller combines high performance, unprecedented reliability, a host of integrated features and simple operation, all in a compact design.



\*Option

#### Teach pendant





### **Features**

#### Compact

The EO3 controller for CP series palletizing robots has far less volume. You can use it in an upright-position or in a stacked installation to reduce the footprint of this controller.

### **User-friendly operation**

The easy-to-use teach pendant now incorporates motor power and cycle start at your fingertips. Multiple information screens can be displayed simultaneously. The intuitive teaching interface is simple to use.

### Programming ease & flexibility

A rich set of programming functions come standard with the E Controller to support a wide range of applications. Functions can be combined and easily configured within a system to suit a particular application. Also, the powerful Kawasaki AS Programming Language provides sophisticated robot motion and sequence controls.

#### Advanced technologies

The enhanced CPU capacity allows for more accurate trajectory control, faster program execution, and quicker loading and saving of files. In addition, memory has been expanded to meet the need for higher program storage capacity. The controller comes equipped with a USB port for external storage devices.

#### **Easy maintenance**

Modular components with limited cables translate into easy diagnostics and maintenance. A host of maintenance functions are available, including self-diagnostics on hardware and application errors to minimize troubleshooting and reduce MTTR (Mean Time To Repair). Remote diagnostics via the web server function enables service support from anywhere in the world.

#### Space and energy saving

The CP series E03 controller is only 25% of the standard palletizing controller size (41% with transformer unit) and fits under conveyors and other equipment. The E03 controller generates electric power while in a deceleration mode, reducing energy consumption and minimizing C02 emissions.

#### **Specifications**

		Standard	Option
Dimensions (mm)		W550×D580×H278	Transformer unit: W580×D580×H178
Structure		Enclosed structure / Indirect cooling system	
Number of controlled axes		5	6
Drive system		Full digital servo system	
Coordinate systems		Joint, Base, Tool	Fixed tool point
Types of motion control		Joint/Linear/Circular Interpolated motion	
Programming		Point to point teaching or language based programming	
Memory capacity (MB)		8	
General	External operation	Motor power off, Hold	
purpose	Input (Channels)	32	Max. 96
signals	Output (Channels)	32	Max. 96
Operation panel		E-Stop switch, teach/repeat switch, control power light	Fast check mode switch
Cable	Teach pendant (m)	5	10, 15
length	Robot-controller (m)	5	10, 15
Mass (kg)		45	Transformer unit: 45
Power requirements		AC200-220V ±10%, 50/60Hz, 3ø	*Transformer unit AC380-415V ±10% 50/60Hz, 3ø or AC440-480V ±10% 50/60Hz, 3ø
		Class-D earth connection (Earth connection dedicated to robots), leakage current: Maximum 100mA	
Environmental condition	Ambient temperature (°C)	0 - 45	
	Relative humidity (%)	35 - 85 (no dew, nor frost allowed)	
Body color		Munsell 10GY9/1 equivalent	
Teach pendant		TFT color LCD display with touch-panel, E-Stop switch, teach lock switch, Enable switch	
Auxiliary storage unit		-	USB Memory
Interface		USB, Ethernet (100BASE-TX), RS-232C	

10